

## RoHS Compliant and Pb-Free Product Package: S06

## **Features**

- Frequency Range: 1700MHz to 2500MHz
- Low Cost and RoHS Compliant
- Industry Standard SMT package
- Available in Tape-and -Reel
- 50Ω Characteristic Impedance

## **Product Description**

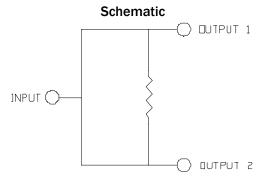
The SPA-2501-25H is a 0° two way power splitter designed for applications that require small, low cost, and highly reliable surface mount components. Applications may be found in broadband, wireless, and other communications systems. These units are built Lead-Free and RoHS Compliant. S-Parameters are available on request.

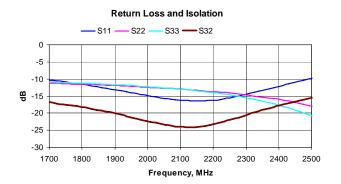
### Specifications

Parameter	Specification			Unit
	Min.	Тур.	Max.	Unit
Frequency Range	1700		2500	MHz
Insertion Loss		0.5	1.4	dB
Isolation	15	24		dB
Return Loss	9.6	16		dB
Amplitude Balance		0.2	0.5	dB
Phase Balance		2.0	5.0	٥

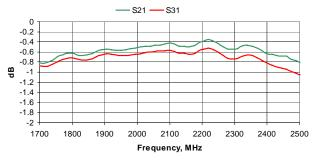
Note: Typical values represent midband performance at T=25 ° C.







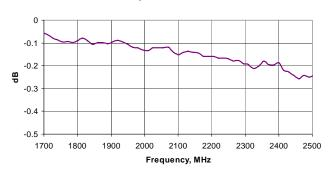
Insertion Loss and Amp Balance



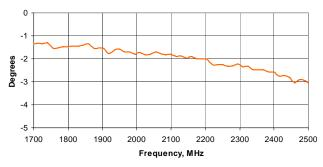
# SPA-2501-25H



#### Amplitude Balance

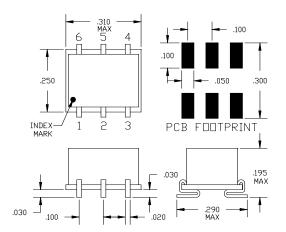


## Phase Balance



Pin Out			
Pin	Name		
1	Input		
3	Output 1		
4	Output 2		
2, 5, 6	Ground		

### Package Drawing - S06



### **Absolute Maximum Ratings**

Parameter	Rating	Unit
RF Power	+33	dBm
Operating Temperature	-55 to +100	°C
Storage Temperature	-55 to +100	°C

Exceeding any one or a combination of the Absolute Maximum Rating conditions may cause permanent damage to the device. Extended application of Absolute Maximum Rating conditions to the device may reduce device reliability. Specified typical performance or functional operation of the device under Absolute Maximum Rating conditions is not implied.

RoHS status based on EUDirective 2002/95/EC (at time of this document revision).

The information in this publication is believed to be accurate and reliable. However, no responsibility is assumed by MiniRF, Inc. ("MiniRF") for its use, nor for any infringement of patents, or other rights of third parties, resulting from its use. No license is granted by implication or otherwise under any patent or patent rights of MiniRF. MiniRF reserves the right to change component circuitry, recommended application circuitry and specifications at any time without prior notice.